

Kick off your program with a warm welcome and your opening remarks. This could include an inspiring quote or reading or share with the group why this topic is important to you and your reason for offering to host this lesson.



	GET ACTIVE Lesson Overview	V
	 Welcome What is EmPOWERED to Serve™? Program Topic and Urgent Community Need Health Lesson Understand the physical activity guidelines for Americans Identify how to remove barriers to physical activity Establish a physical activity plan Closing Thoughts Your Voice Matters Online Resources 	
2	Cardiology Amgen proudly supports the American Heart Association's EmPOWERED to Serve Initiative	American Heart Association. EmPOWERED to Serve"

Get everyone focused by reading through the lesson overview.

Let participants know that the lesson takes 30 minutes to complete.





Read the introduction to ETS.

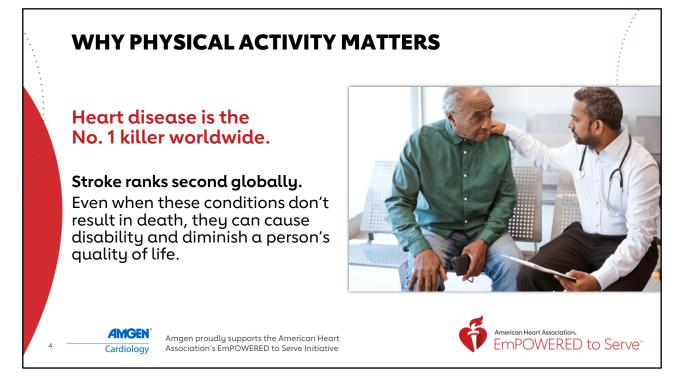
Share why you joined the ETS movement.

Encourage anyone who has not joined ETS to go online after the program and sign up for this national movement.

Note that ETS is a platform of the American Heart Association/American Stroke Association and works in partnership with community organizations across the country.

Highlight the American Heart Association's Mission Statement.

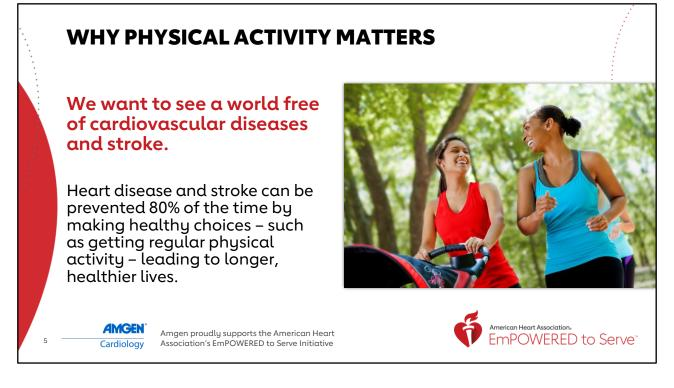




Increasing physical activity also factors into meeting the AHA's 2030 impact goals:

• To increase healthy life expectancy from 66 to at least 68 years in the U.S. and from 64 to at least 67 years worldwide by 2030.












THE SITUATION

The 30% to 50% of U.S. adults who perform little to no moderate-to-vigorous physical activity can realize valuable benefits by **replacing sitting time with light activity**.

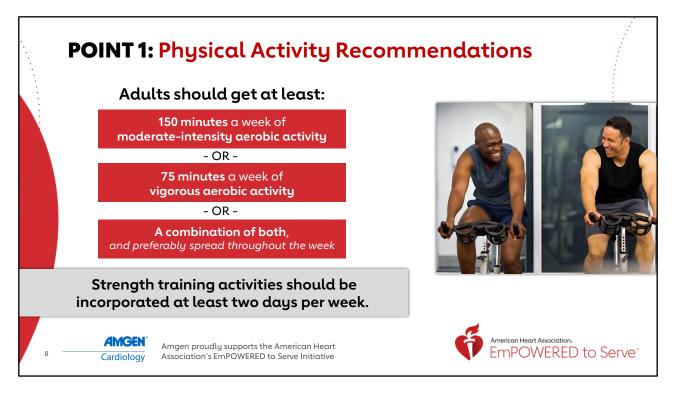






Amgen proudly supports the American Heart Association's EmPOWERED to Serve Initiative



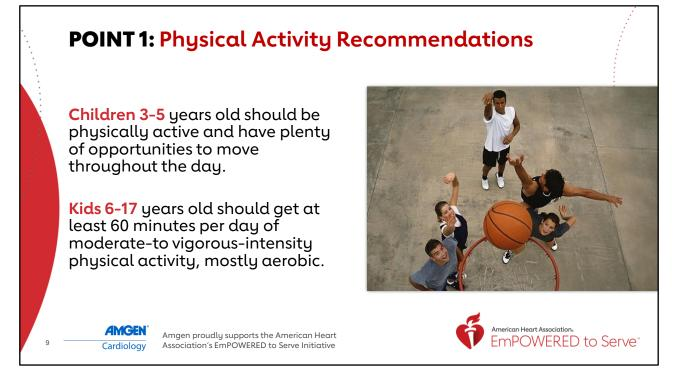


Then, give examples of health problems that people who are NOT physically active are more likely to develop:

- Increased risk for heart attack and stroke.
- Greater likelihood of being overweight.

Ask the group: Imagine some friends wanted to be physically active but weren't active yet. What would you say to them about how inactivity could harm their health?





Read the information on the slide. Then say:

Being physically active has many health benefits no matter what age you are. It's especially important to help kids develop and grow into healthy adults.

It can be hard to get kids to put down their electronic devices and do something active. But with a little effort, we can help them learn healthy habits now and find activities they can love for a lifetime.





PREP NOTE: Before the program, review the resource list for this lesson. Check the URL for the Exercise Within Reach video. If you aren't going to have a live Internet connection, download the YouTube video ahead of time to your computer. Or skip this slide.

This video is available in English only.

Play the video: https://www.youtube.com/watch?v=NqlBXrzZgi0









Review the information on the slide. **Ask the group:** Is walking an activity you could add to your daily schedule?



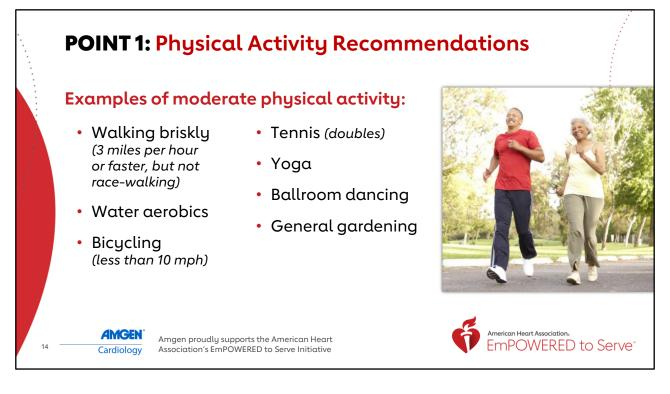


Explain to the group:

- All children, even less-coordinated ones, need to be physically active.
- Physical activity produces overall physical, psychological and social benefits.
- Activity may be particularly helpful for the physical and psychological wellbeing of children with a weight problem.

If a full hour of activity is not doable, aim for at least two 30-minute periods or four 15minute periods of vigorous activities.







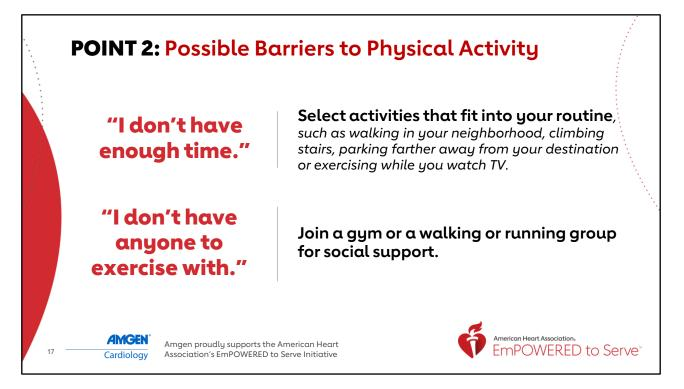






- Note that just by standing instead of sitting, your body is benefiting from moving.
- Look for opportunities to stand during the day. For example, if you're reading at work or watching the news at home, instead of sitting, stand up or even better, walk around.
- In addition to all of the above, physical activity helps keep your mind sharp, both now and later. Studies show that higher fitness levels are linked to better attention, learning, memory and problem-solving ability.





Here are some common barriers people mention. What are some of the ways to overcome barriers? (See examples below.)

BARRIERS AND SOLUTIONS:

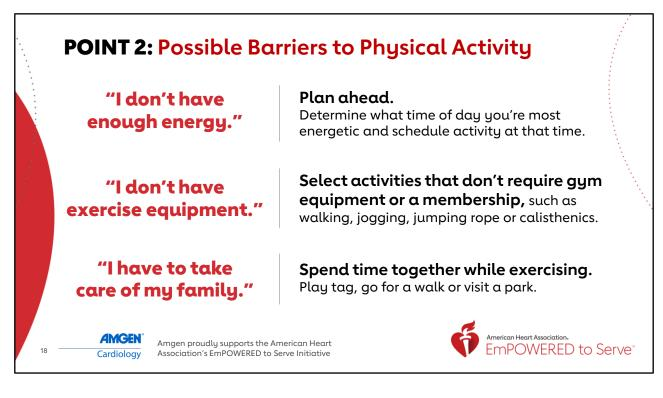
Lack of time

Monitor your activities for a week and identify times open for physical activity. Select activities that fit into your routine, such as walking in your neighborhood, climbing stairs, parking farther away from your destination or exercising while you watch TV.

Friends and family don't share your interest in physical activity

Explain your fitness/health goals to friends and family and ask for their support. Invite others to participate in physical activity with you. If it's an option, join a gym or a walking or running group for social support.





Here are some common barriers people mention. What are some of the ways to overcome barriers? (See examples below.)

BARRIERS AND SOLUTIONS:

Lack of motivation and/or energy

Plan ahead. Schedule physical activity for specific times/days and check it off your list or calendar each time you complete it. Determine what time of day you're most energetic and schedule activity at that time. Join an exercise group or class and interact with others in the group as motivation to attend and to keep yourself accountable. Pack your workout clothes the night before and take them to work with you as a reminder.

Lack of resources/equipment

Select activities that don't require gym equipment or a membership, such as walking, jogging, jumping rope or calisthenics. Identify inexpensive, convenient resources in your community, such as parks and recreation programs, walking clubs, etc. Use soup cans or one-gallon milk containers filled with water as weights.

Family caregiving obligations

Exercise with your kids. Go for a walk together, play tag or other running games. You can spend time together while making sure they're getting the daily physical activity they need to stay healthy. If there's an exercise class you like to attend, try alternating babysitting time with a neighbor.





It's always a good idea to talk to your health care provider before starting an exercise program.

Review these five steps to get started:

Step 1: Get a baseline health screening from your health care provider if you have questions, concerns or a chronic condition.

Step 2: Identify and address your obstacles - be honest with yourself:

- What's stopping you?
- How can you overcome what's stopping you?

Step 3: Assess yourself: Your starting point and choice of physical activity are based on what you can do.

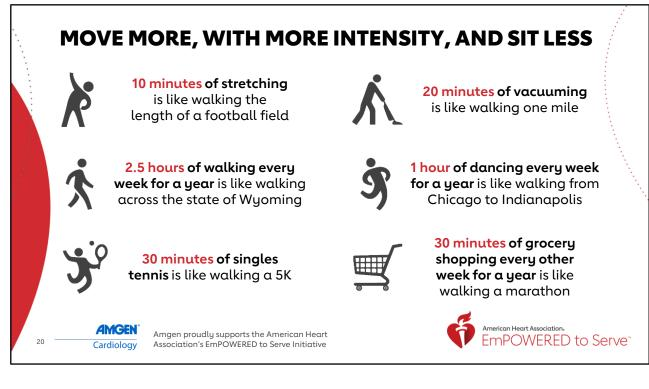
- How fit are you now?
- Can you walk at a brisk pace for 20 minutes? For 30 minutes?
- Can you walk a mile? How long does it take you?
- Can you bend down and touch your toes?
- What aerobic, muscle-building, flexibility and body composition activities do you enjoy?

Step 4: Take time to set your goals.

Step 5: Consider keeping an activity log.

- Note the value of finding a buddy or two:
- Ask family and friends to join you since you'll be more likely to stick with it if you have company.
- Join a walking group, other physical activity group, health club or the YMCA.
- · Churches and senior centers often offer physical activity programs.
- Many people say listening to music during exercise can enhance endurance and delay fatigue.









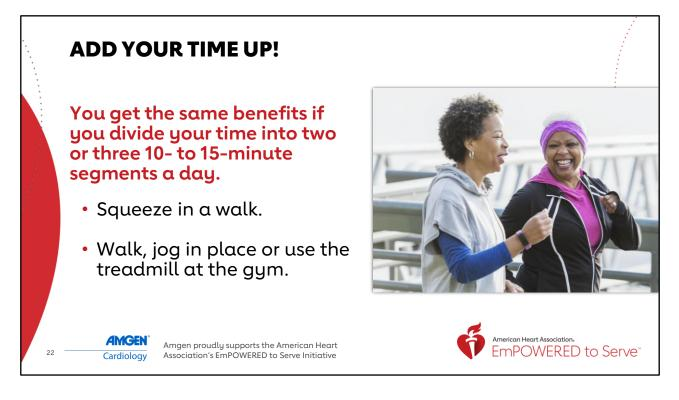
Share with the group the importance of setting your own goals. Adults who set their own goals are more likely to stick with them.

Ask the group: If you're currently active, please share with the group one tip on how you successfully achieve your physical activity goals.

Give a few tips on setting realistic goals:

- Build up to at least 150 minutes of moderate activity or 75 minutes of vigorous activity (or a combination of the two) each week.
- Or do whatever your doctor recommends.
- Gradually increase your workouts by setting goals.
- Include chances to be more active during the day: Walk around the mall before shopping, take the stairs instead of the escalator, or take 10-15-minute walking breaks while watching TV or reading.
- Plan on a convenient time and place to do activities.
- Be active at the same time of day, making it a regular part of your activities a healthy habit.



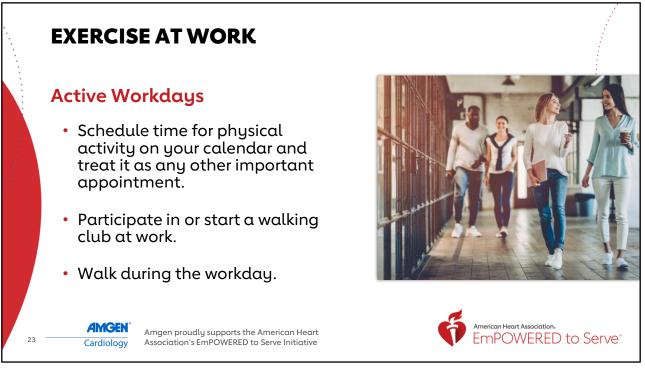


Add a few more suggestions about ways to fit physical activity into the day:

- Go on a brisk walk with friends or relatives.
- Stroll around a nearby mall.
- Park some distance from your destination and walk the rest of the way.
- Take the stairs.

Ask the group: What strategies for being active in 15-minute increments might work for you?

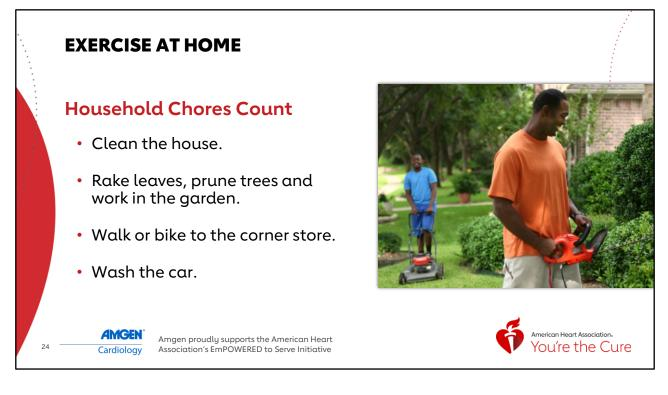




Add a few more suggestions about ways to fit physical activity into the day:

- Walk and talk with a coworker instead of sitting in a conference room.
- Walk during business calls, when possible.
- Take the stairs instead of the elevator.
- Get off the elevator a few floors early and take the stairs the rest of the way.
- Walk around your building for a break during the workday or at lunchtime.









Say:

Thank you for joining today. Before we close this lesson, we would like to mention other ways you can continue your health journey and help others in your community.

Each of us have the power to make a difference in our community. By joining the American Heart Association's You're the Cure program, you can be among the first to know when major policy initiatives pass or when your help is needed to advocate for an issue. Text EMPOWER to 46839 to join today!





Encourage everyone to be active in the EmPOWERED to Serve movement.

Share how being part of the ETS movement helps you embrace a lifestyle of health.

Encourage everyone to come to a future ETS health lesson.





Thank everyone for coming.

Thank all the volunteers who helped coordinate the program.

Take a moment to share an inspirational reading or ask the group to join you in an uplifting song.





Put this slide up as your closing slide and leave it up until all the participants leave the room.